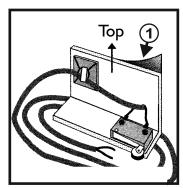
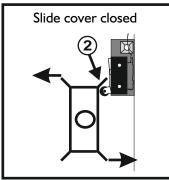
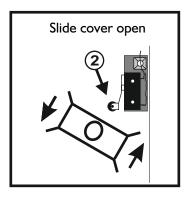


Mounting the L-shaped aluminium mounting bracket SOG®+SOG®II type G for Thetford C500







Mounting the L-shaped aluminium mounting bracket:

Before sticking, clean the mounting surface on the sheet metal wall with methylated spirit.

The bracket surface with the adhesive film must be fixed pointing upwards.

The aluminium L-bracket is mounted with the adhesive surface vertical and must be so placed that the roller on the microswitch ②, is pressed in on the back edge of the closed blade valve mechanism.

When the correct position has been found, remove the protective foil ① from the adhesive surface of the L-shaped mounting bracket to mount it.

NOTE: When the switch is pressed the current is interrupted so that the ventilator only runs when the blade valve is open.